



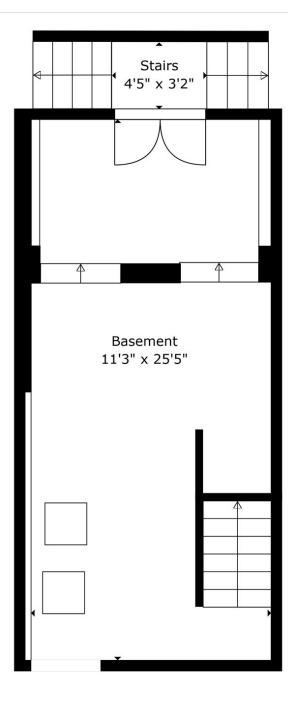
TOTAL: 3728 sq. ft

BELOW GROUND: 0 sq. ft, FLOOR 2: 1926 sq. ft, FLOOR 3: 1802 sq. ft

EXCLUDED AREAS: BASEMENT: 290 sq. ft, STAIRS: 14 sq. ft, BACK PORCH: 316 sq. ft,

SCREENED PORCH: 375 sq. ft, PORCH: 566 sq. ft, BAY WINDOW: 6 sq. ft, OPEN TO BELOW: 126 sq. ft





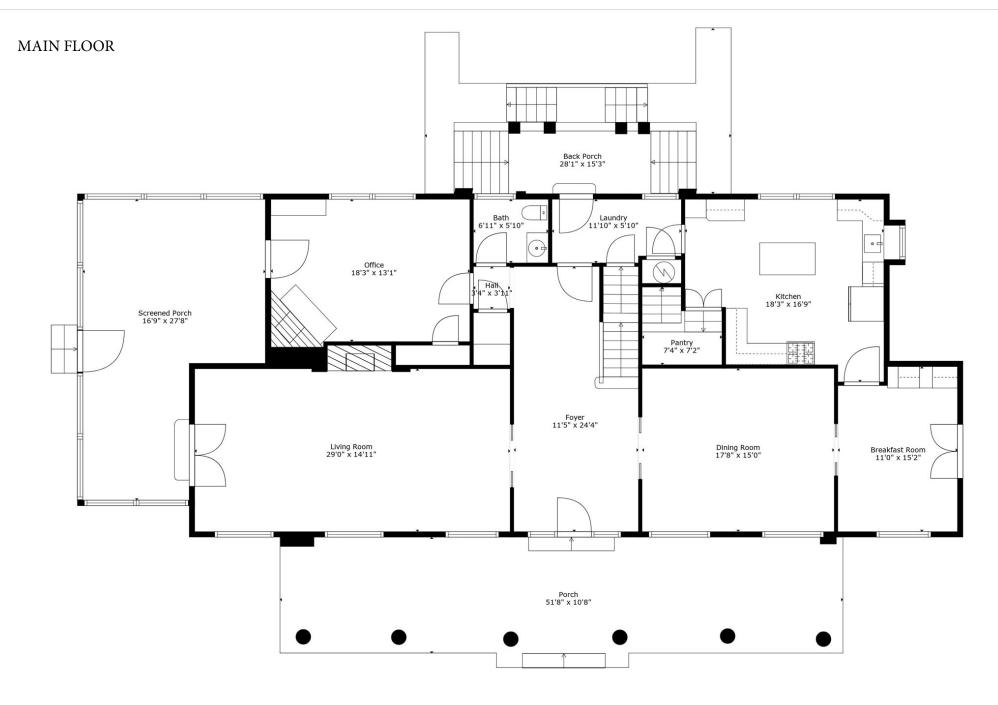
TOTAL: 3728 sq. ft

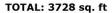
BELOW GROUND: 0 sq. ft, FLOOR 2: 1926 sq. ft, FLOOR 3: 1802 sq. ft

EXCLUDED AREAS: BASEMENT: 290 sq. ft, STAIRS: 14 sq. ft, BACK PORCH: 316 sq. ft,

SCREENED PORCH: 375 sq. ft, PORCH: 566 sq. ft, BAY WINDOW: 6 sq. ft, OPEN TO BELOW: 126 sq. ft

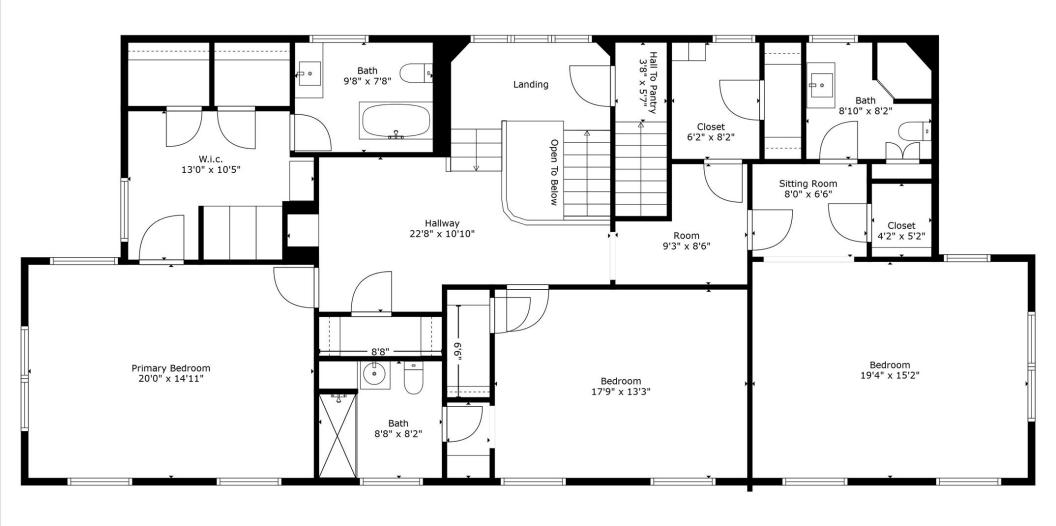






BELOW GROUND: 0 sq. ft, FLOOR 2: 1926 sq. ft, FLOOR 3: 1802 sq. ft
EXCLUDED AREAS: BASEMENT: 290 sq. ft, STAIRS: 14 sq. ft, BACK PORCH: 316 sq. ft,
SCREENED PORCH: 375 sq. ft, PORCH: 566 sq. ft, BAY WINDOW: 6 sq. ft,
OPEN TO BELOW: 126 sq. ft





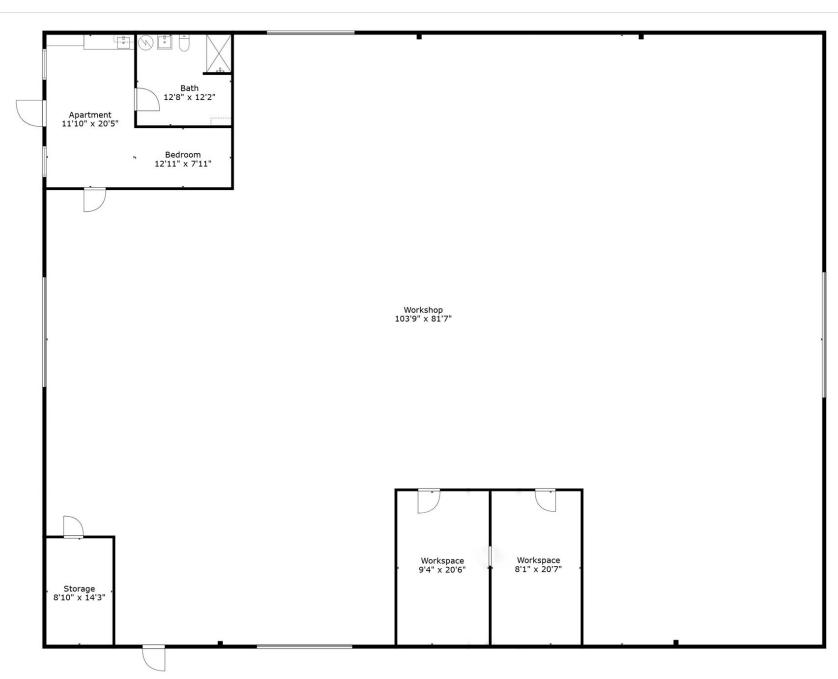
TOTAL: 3728 sq. ft

BELOW GROUND: 0 sq. ft, FLOOR 2: 1926 sq. ft, FLOOR 3: 1802 sq. ft

EXCLUDED AREAS: BASEMENT: 290 sq. ft, STAIRS: 14 sq. ft, BACK PORCH: 316 sq. ft, SCREENED PORCH: 375 sq. ft, PORCH: 566 sq. ft, BAY WINDOW: 6 sq. ft, OPEN TO BELOW: 126 sq. ft









TOTAL: 913 sq. ft

FLOOR 1: 913 sq. ft EXCLUDED AREAS: ROOM: 136 sq. ft, WORKSHOP: 7291 sq. ft, STORAGE: 126 sq. ft